

## Worksheet 2: Where are the objects?

Name:\_\_ Date: \_\_\_\_\_ Course: 3°

Objective: - Identify where objects are.

Recognize objects that I have got or not.

## Prepositions of place:

In: Dentro de



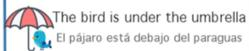
Behind: Detrás de




On: Sobre/Encima de




Under: Debajo de




1) Use the words of the box and complete (Usa las palabras del cuadro y completa) Behind - on - under - in



The car is the chair.






The pet is the pencil case.



the bin.

| 2) Look at the pictures again and answer the questions. (Mira las imágenes |
|--|
| otra vez y responde las preguntas)   |
| /here is the school bag? The school bag is                                 |
| /here is the teddy bear? The teddy bear is                                 |
| /here are the books? The books are   |
| /here is the plane? The plane is   |
|  |



3) Look at the pictures and tick (✓) the school objects that you have got and answer the questions with Yes, I have or No, I haven't. (Mira las imágenes y has tick en los objetos que tienes. Luego, responde las preguntas con Yes, I have o No, I haven't)



1. 2.

3.

4.

- 1. Have you got a notebook?
- 2. Have you got a pencil?
- 3. Have you got a pencil case?
- 4. Have you got a pen?
- 5. Have you got a red schoolbag?
- 6. Have you got an eraser?
- 7. Have you got a purple school bag? \_\_\_\_\_
- 8. Have you got a sharpener?
- 9. Have you got a yellow school bag?